Williamsburg, Brooklyn, NY

Location:

Between Berry Street and Wythe Avenue

Ground Level:

22,000 SF (Divisible)

Frontage:

200 FT on North 11th Street

Ceiling Heights:

16 - 25 FT on Ground Floor

Rent:

Upon Request

Highlights:

- Upgraded 2,000 AMPs of Power, New 6" Gas Line, New 3"
 Water Main, New 125 TON H-VAC System.
- Brand New Windows & Doors, New Concrete Slab, Repointed Brick Façade.
- All New Sewer Drains, New Grease Trap, All New Heavy Sound Proofing, New Skylights, New Roof.
- Soaring Ceiling Heights & Open Layout Can Accommodate Multiple Uses.
- Located In The Heart Of Williamsburg, One Block Away From McCaren Park & Two Blocks Away From Bushwick Inlet Park /East River Waterfront.



NEIGHBORING TENANTS:











Hotel



sweetgreen



Contact Exclusive Leasing Team



Harrison Balisky 516-672-4493

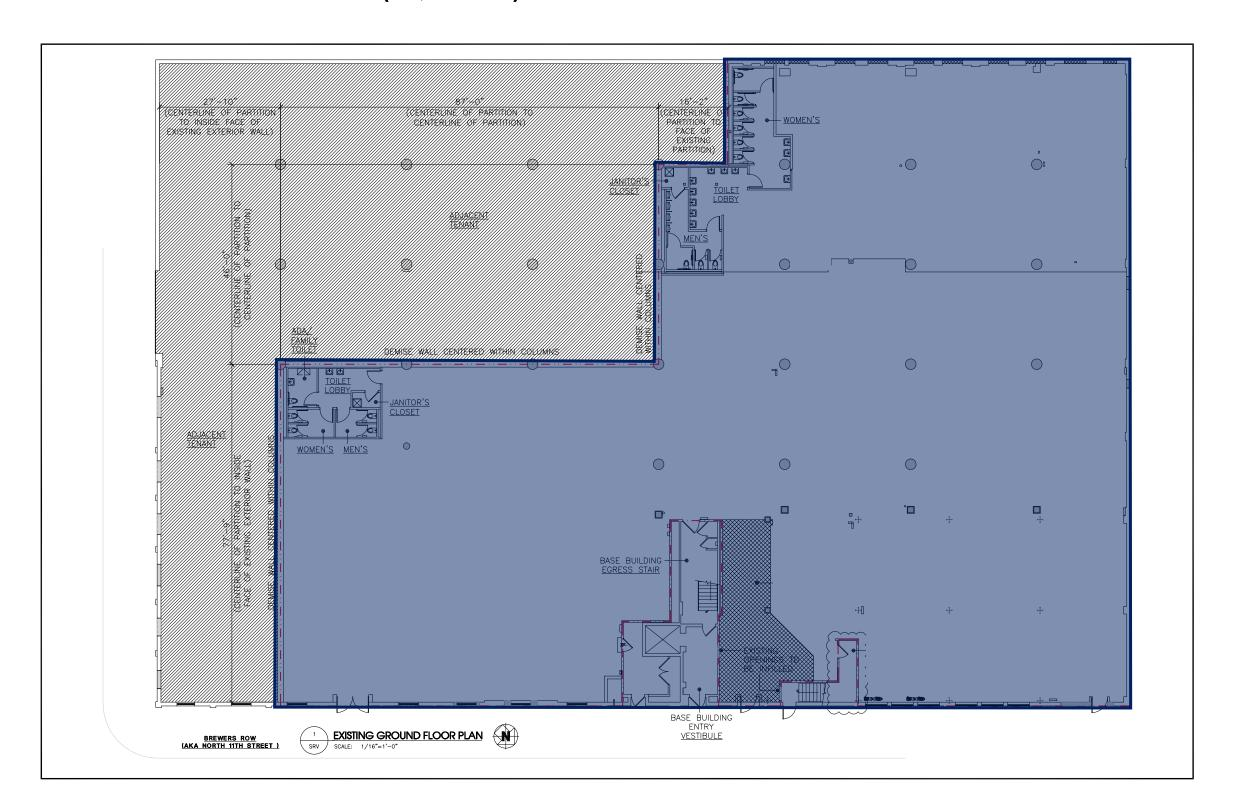
hb@olmstedre.com

Brad Krosser 862-368-7271 bk@olmstedre.com



Williamsburg, Brooklyn, NY


Floor Plan – Ground Level (22,500 SF)







Williamsburg, Brooklyn, NY

Interior Photos











Williamsburg, Brooklyn, NY

Retail Map







Williamsburg, Brooklyn, NY

Williamsburg

Demographics - North Williamsburg	
Population within 1 Mi Radius	155,726
Average Population Age	36 Years
Population Growth Since 2010	25%
Average Household Income within 1 Mi Radius	\$108,276
Total Businesses within 1 mi Radius	4,709
Total Expenditure Within 1 Mi Radius	\$1.2 Billion
L-Train Ridership at Bedford Avenue Stop	9.9 Million Riders Annual
Daily Pedestrians on Bedford Avenue	25,000
New residential units under development in Williamsburg over the next 5 years	8,000



